

Scientific Journal of Impact Factor (SJIF): 4.72

International Journal of Advance Engineering and Research Development

Volume 4, Issue 11, November -2017

Random Valued Impulse Noise Removal Using MDBUTMF Technique

¹Sanjeev K Sharma, ²Dr. Yogendra Kumar Jain

¹Associate Professor, Department of E&I, SATI, Vidisha (M.P.) ²Professor and I/C HOD, Department of CSE, SATI, Vidisha (M.P.)

Abstract—The Content Based Image retrieval (CBIR) is up-and-coming exploring vicinity that offers with image retrieval using visual feature extraction, multidimensional indexing, and retrieval device design. Preservation of Digital images (DI) at some stage in the method of photo acquisition or transmission has usually been a completely cumbersome project for researchers. In the sector of image processing (IP), The presence of noise is checked in every and each pixel of the image. If the chosen window incorporates noise and the neighboring pixel also contains noise then the median fee once more turns into noisy. Literature survey is utmost crucial for know-how and gaining a lot greater expertise approximately particular location of a subject. Modified choice based unsymmetrical trimmed median filter out (MDBUTMF) can restore pictures which might be relatively corrupted with the aid of salt and pepper noise. In this proposed we are removing the random valued impulse noise the use of the changed selection based unsymmetric trimmed median clear out. This proposed method gives the higher PSNR cost compared to preceding strategies.

Keywords—Digital Image; CBIR; Impulse Noise; Median Filter.

I. INTRODUCTION

Digital images (DI) that are associated with digital indicators, are generally corrupted through many kinds of noise, which include impulse noise [1]. Preservation of DI at some stage in the method of photo acquisition or transmission has usually been a completely cumbersome project for researchers. In the sector of image processing (IP). DIs very regularly get corrupted via several forms of noise throughout the manner of picture acquisition. The fundamental motives are malfunctioning of pixels in digital camera sensors, defective reminiscence locations in hardware, or transmission in a noisy channel. Impulse noise is a hard and fast of random pixels which have a very excessive assessment compared to the environment. So, even a small percent of impulse noise distorts the photograph significantly in assessment to other noises. Malfunctioning pixels in digital camera sensors, defective memory places in hardware, or transmission of the photo in a noisy channel, are a number of the commonplace causes for impulse noise. One of the most popular technique to deal with impulse noise is via usingrank-order filters, or additionally referred to as order-statistic filters. This type of filters is nonlinear and works in spatial domain. It makes use of sliding window approach, where on every sliding-iteration, handiest the cost of the pixel corresponds to the middle of the window is modified. This cost is obtained based totally on the ordered intensity values of the pixels contained in the area described by way of the filtering window [1].

Random valued impulse noise will generate impulses whose gray level values lies inside a difficult and rapid variety. The random-valued impulse noise is more difficult to remove due to the random distribution of noisy pixel and its value lies between 0 and 255. Most of the filters associated with photograph denoising have two tiers specifically a detection level and a substitute level. Detection level detects noisy pixel even as substitute level replaces the noisy pixel by way of envisioned value. Noise detection is a key a part of a filter, so it's far necessary to locate whether the pixel is noisy or noise loose. Only noisy pixels are manipulated to de-noising processing and noise free pixels. [2]

II. FILTERING TECHNIQUES

A. Progressive Switching Median Filter Method

A novel median-based switching filter, known as progressive switching median (PSM) filter, where both noise filter and impulse detector are using progressively in the iterative manners. A main benefit of such a technique is that some impulse pixels located in large noise blotches middle can also be correctly detected and filtered.[3]

B. Median Filter Method

Median fee is the value inside the center role of any sorted sequence [12]. Image de-noising method based some median clear out have been proposed, some median filter out are application orientated.[3]

C. Adaptive Dual Threshold Median Filter Method (ADTMF)

De-noising method is a way based on median filter out with adaptive twin threshold. In unmarried threshold machine, when significant pixel is checked for the presence of noise, any pixel fee lesser than (or greater than) the given single threshold might be considered as noise. In this system, the pixel values range used for noisy pixels recognizing will be large. This may increase the possibility of incorrect detection.[4]

D. SOMADTF

SOMA, an evolutionary set of rules, become proposed in 2000 via Zelinka. The method of SOMA is derived from the social conduct of animals on the same time as rummaging for meals. If one of the animals in a percent unearths a meals supply, others observe him to get to the web site. Thus the former turns into a leader. A similar procedure is used by SOMA, wherein in a populace of people (solutions in a seek area) is characterized through their role. Based on the fitness (similar to closeness to food), of each individual one of them assumes the position of a leader and others follow the leader by updating their position.[5]

E. MDBUTMF

Modified choice based unsymmetrical trimmed median filter out (MDBUTMF) can restore pictures which might be relatively corrupted with the aid of salt and pepper noise. Because at excessive density DBUTMF does no longer supply better performance for the removal of noise discovered in photo. The presence of noise is checked in every and each pixel of the image. If the chosen window incorporates noise and the neighboring pixel also contains noise then the median fee once more turns into noisy. In such case, the imply fee of the window is taken and then approaches it. In other case 1-d array of the chosen photograph is taken and the salt and pepper noise is eliminated after which the median of the array price is calculated. The median cost then replaces the processing pixel. If the window is noise loose then it does no longer require similarly processing. It has higher overall performance than the other filter.

Algorithm strategies the corrupted picture through first detecting the impulse noise. That is, if the processing pixel lies among most and minimal grey level values then it's miles noise free pixel, it's far left unchanged. If the processing pixel takes the maximum or minimal gray degree then it's far noisy pixel that's processed by means of MDBUTMF. The steps of the MDBUTMF are elucidated as follows.

Step 1: Insert 0's to the first row, First column and last row, last column of the image.

Step 2: Select a window of length 3*3, and consider the processing pixel is pij inside the window.

Step 3: Processing the corrupted image: If the processing pixel price lies among zero< Pij then it is an uncorrupted pixel and its cost is left unchanged.

Step 4: if Pij = zero or 255, then Pij is a corrupted pixel. The possible instances of processing the pixel:

Case (i): If the selected window consists of all 0's and 255's, then Pij is changed with imply of the detail of the window. Case (ii): If all of the elements in the selected window does no longer have zero's and 225's,

Eliminate zero's and 255's, type in the ascending order and locate the median value of the last elements. Replace pij with the median value.

Step 5: Repeat steps 2 to 4 till all of the pixel inside the entire image is processed.

Step 6: Repeat steps 2 to 5.

Step 7: Remove additionally inserted rows & columns of 0's in step 1. [6]

III. LITERATURE SURVEY

Eun Suk Chang (2016) et al presents about Noise detection and suppression is one of the important issues in digital image processing. In this have a look at, we expand a brand new algorithm for detection and suppression of the impulse noise in remote sensing snap shots. The set of rules, referred to as Moran's I Spatial Autocorrelation filter (MSAF), is based totally at the Standard Median Filter and Moran's I that is used to degree the spatial autocorrelation.[9]

Luis Alberto Aranda (2016) et al In this paper, a fault-tolerant implementation of the median clear out is presented and studied in depth. Our safety method checks if the median output is inside a dynamic range created with the last nonmedian outputs. An output error signal is activated if a corrupted photograph pixel is detected, then, a partial or complete reconfiguration may be executed to do away with the configuration reminiscence blunders. Experimental results show that our method detects enough corrupted pixels in an photograph to prevent ninety one% of the corrupted pictures from

being erroneously dispatched to the next IP operation. These excessive mistakes detection fee is performed introducing most effective a 35% of extra aid overhead. [10]

Sunil Khatri (2016)et al presents about — Impulse noise still poses challenges in front of researchers today. The elimination of impulse noise brings blurring which ends up in edges being distorted and image thus being of negative great. Hence the want is to keep edges and fine info throughout filtering. The proposed approach consists of noise detection after which removal of detected noise by using Improved Adaptive Median Filter the use of pixels that aren't noise themselves in gray degree in addition to shade pictures. The pixels are split in two groups, which are noise-free pixels and noisy pixels. In removing out Impulse noise, only noisy pixels are processed. The noiseless pixels are then sent directly to the output image. The proposed method adaptively changes the masking matrix size of the median filter based on the count of the noisy pixels. Computer simulation and analysis have been carried out eventually to analyses the performance of the proposed method with that of Simple Median Filter (SMF), Simple Adaptive Median Filter (SAMF) and Adaptive Switched Median Filter (ASMF). The proposed filter proves to be greater efficient in phrases of both goal and subjective parameters .[11]

Raghuram Kunsoth (2016) et al affords approximately eliminating impulse noise in DI is one of the principal challenges in digital IP. Pixels in DI get corrupted during transmission because of impulse noise. In this paper, we advocate a changed decision primarily based median filter that removes impulse noise from grey images. For noise removal from DI, distinct varieties of median filters are used: Standard Median Filter (MF), Weighted Median Filter WMF, AMF and DBMF. In most of those techniques besides DBMF, processing pixels, no matter the fact whether it's miles corrupted or not, are changed via the median cost of the pixels in their nearby place without considering the nearby capabilities present for instance edges. However, our proposed method follows DBMF that considers handiest the noisy pixels and replaces the pixel well worth with median value of the pixels present inside the processing window. In our technique, we increase the window size as in step with the requirement. [13]

Ankit Kumar (2016)et al presents about Inthis article, a new approach for removal of impulse noise has been proposed. Here main emphasize is given to distinguish between an edge pixel and a noisy pixel. The proposed method is, basically, a three step method, where in the first step; the suspected pixels are detected based on their differences from neighboring pixels. In the next step, suspected pixels are categorized by edge pixels or noisy pixels. Then the noisy pixels are handiest replaced by means of median of uncorrupted pixels of the thinking about window. To display the effectiveness of the proposed approach, outcomes are compared with other usa-of-theart techniques qualitatively and quantitatively. Results of the proposed technique are discovered to be encouraging. [14]

Christian Arcos Gordillo(2016)et al presents aboutThe nonlinear distortion in the cepstral coefficients domain introduced by additive noise in the speech signal, results in high degradation overall performance in structures of Automatic Speech Recognition (ASR). For this reason, we endorse an average filter which smoothest the chance distribution functions of degraded capabilities, for that reason reducing the mismatch between training specifics and verify. The new notion makes use of a histogram mapping to gain the PDFs (opportunity distribution functions) of every function vector and applies a nonlinear median filtering previous to mapping to the indication PDF. The algorithm performance is analyzed and compared to a lately proposed linear imply filtering approach on the PDFs. From the experimental outcomes it is able to be concluded that the histogram smoothing through the median nonlinear filtering reduces the mismatch between schooling records and check, enhancing the gadget performance beneath unfavorable conditions.[15]

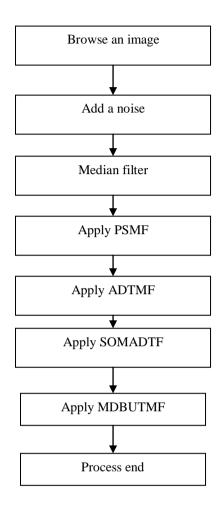
IV. PROPOSE WORK

We have used a choice based totally median filter approach for noise elimination from digital images. It first makes the decision of whether the pixel is corrupted or not here

Propose Algorithm Step 1: Browse an image Step 2: Add a noise. Step 3: Apply median filter Step 4: Progressive Switching Median Filter

@IJAERD-2017, All rights Reserved

Step 5: Apply Adaptive Dual Threshold Median FilterStep 6: Apply self organization map withy adaptiveDual threshold MFStep 7: Apply Modified decision based unsymmetric trimmed median filterStep8: Process stop



- Fig. 1 Flowchart on Propose Work
 - V. RESULT ANALYSIS




Fig. 2 Image Dataset

Method	10%	20%	30%	40%
MED	26.1181	25.2377	23.4823	21.5926
PSMF	26.8795	25.6395	23.7419	21.9773
ADTMF	28.1036	24.6241	23.6401	22.6212
SOMA	40.4385	38.3826	38.6265	38.6128
Му	45.1481	45.3255	45.5449	45.5951
Filter				

TABLE 1. BARBARA IMAGE VALUES ON MED, PSMF, ADTMF, SOMA, MY FILTR (10% TO 40%)

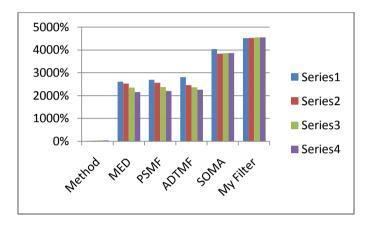


Fig.3. Graph 1. BARBARA image values on MED, PSMF, ADTMF, SOMA, MY Filtr (10% to 40%)

TABLE 2. LENA IMAGE VALUES ON MED, PSMF, ADTMF, SOMA, MY FILTER (10% TO 40%)

Method	10%	20%	30%	40%
MED	29.7474	27.5326	24.6788	21.773
PSMF	31.1111	28.1903	25.2955	22.6585
ADTMF	29.2386	27.9373	26.0245	23.9182
SOMA	38.9263	38.3946	38.3361	38.9668
Му	46.3281	45.7307	45.6688	46.369
Filter				

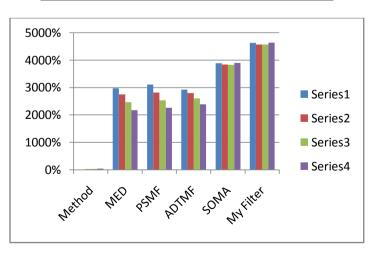


Fig. 4 LENA image values on MED, PSMF, ADTMF, SOMA, MY Filter (10% to 40%)

Method	10%	20%	30%	40%
MED	28.4231	26.8108	24.6681	22.5014
PSMF	29.6038	27.3449	25.1253	22.9315
ADTMF	27.6112	26.6805	25.4017	23.9306
SOMA	38.6013	38.4006	37.8145	38.4882
My	44.8289	44.6061	44.0519	44.357
Filter				

TABLE 3. BOATE IMAGE VALUES ON MED, PSMF, ADTMF, SOMA, MY FILTER (10% TO 40%)

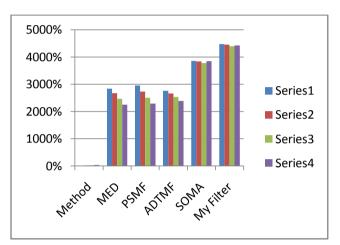


Fig. 5. Graph 3. Boate image values on MED, PSMF, ADTMF, SOMA, MY Filtr (10% to 40%)

TABLE 4 GOD HILL IMAGE VALUES ON MED, PSMF, ADTMF, SOMA, MY FILTR (10% TO 40%)

Method	10%	20%	30%	40%
MED	30.4273	28.0802	25.694	22.9781
PSMF	32.3809	28.879	26.2715	23.7118
ADTMF	29.8203	28.2031	27.0019	24.9384
SOMA	38.3397	37.4589	37.8054	38.4428
My	45.3158	44.4079	44.7579	45.4266
Filter				

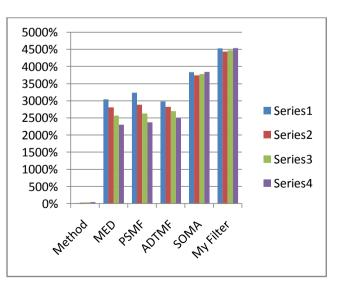


Fig. 6 Graph 4 GOD HILL image values on MED, PSMF, ADTMF, SOMA, MY Filtr (10% to 40%)

Method	10%	20%	30%	40%
MED	24.2735	23.4995	22.4557	21.1801
PSMF	25.7784	24.7196	23.3866	21.8978
ADTMF	24.0018	23.5355	22.9466	22.1237
SOMA	36.8371	35.9346	36.4247	35.948
Му	37.4394	37.2851	37.285	37.7206
Filter				

TABLE 5 MADRILL IMAGE VALUES ON MED, PSMF, ADTMF, SOMA, MY FILTR (10% TO 40%)

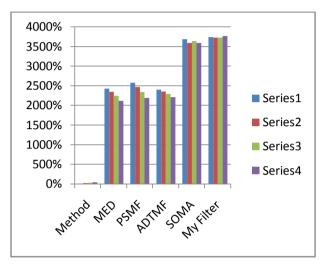


Fig. 7.Graph 5 Madrill image values on MED, PSMF, ADTMF, SOMA, MY Filtr (10% to 40%)

Method	10%	20%	30%	40%
MED	32.3124	29.1645	25.8386	22.8099
PSMF	32.9622	29.256	26.0642	23.248
ADTMF	31.5061	29.5627	27.303	24.8288
SOMA	39.3145	39.5845	39.4823	40.176
Му	39.7546	39.8371	39.8061	39.9791
Filter				

Fig. 8 Graph 6 PEPPER image values on MED, PSMF, ADTMF, SOMA, MY Filtr (10% to 40%)

Conclusion

We have used a decision based median filter method for noise removal from digital images. Malfunctioning pixels in digital camera sensors, defective memory places in hardware, or transmission of the photo in a noisy channel, are a number of the commonplace causes for impulse noise. Random valued impulse noise will generate impulses whose gray level values lies inside a difficult and rapid variety. The random-valued impulse noise is more difficult to remove due to the random distribution of noisy pixel and its value lies between 0 and 255. It first makes the decision of whether the pixel is corrupted or not here standard deviation) of each color channel. Our Experimental outcomes demonstrate that the proposed method has higher retrieval accuracy than other traditional technique.

References

- [1] Ms. Rohini R. Varade, Prof. M. R. Dhotre, Ms. Archana B. Pahurkar, "A Survey on Various Median Filtering Techniques for Removal of Impulse Noise from Digital Images", International Journal of Advanced Research in Computer Engineering & Technology (IJARCET) Volume 2, Issue 2, February 2013.
- [2] Rita Rai, Prof. Shanu Singla, "Removal of Random Value Impulse Noise using Various Filters: A Review", International Journal of Advanced Research in Computer Engineering & Technology (IJARCET) Volume 4 Issue 10, October 2015...
- [3] R.C. Gonzalez, R.E. Woods, Digital Image Processing, Prentice Hall, New Jersey, 2002.
- [4] Vikas Gupta, Vijayshri Chaurasia and Madhu Shandilya," Random-valued impulse noise removal using adaptive dual threshold median filter", J. Vis. Commun. Image R. ScienceDirect (2014)
- [5] I. Zelinka, J. Lampinen, and L. Nolle, On the theoretical proof of convergence for a class of SOMA search algorithms'. Proceedings of the seventh international MENDEL conference on soft computing, Brno, CZ pp. 103– 107, 2001
- [4] S.R.Surya, G.Sasikala, "SURVEY ON CONTENT BASED IMAGE RETRIEVAL", S.R.Surya et al./ Indian Journal of Computer Science and Engineering (IJCSE).
- [5] Aman Chadha, Sushmit Mallik, and Ravdeep Johar, "Comparative Study and Optimization of Feature-Extraction Techniques for Content based Image Retrieval," International Journal of Computer Applications (0975 – 8887) Volume 52– No.20, August 2012, pp.35-42.
- [6] Nitesh Pal, Mr. Pradeep Yadav, "mpulse Noise Removal Based On Advanced Modified Decision Based Unsymmetric Trimmed Median Filter Technique: A Survey", International Journal of Engineering and Technical Research (IJETR) ISSN: 2321-0869 (O) 2454-4698 (P) Volume-7, Issue-7, July 2017 ©.
- [7] Eun Suk Chang*, Chih-Cheng Hung\$*, Wenping Liu&, and Jihao Yina, "A DENOISING ALGORITHM FOR REMOTE SENSING IMAGES WITH IMPULSE NOISE", 978-1-5090-3332-4/16/\$31.00 ©2016 IEEE.
- [8] Luis Alberto Aranda, Pedro Reviriego, Juan Antonio Maestro, "Error Detection Technique for a Median Filter", 0018-9499 (c) 2016 IEEE.
- [9] Sunil Khatri, Hemant Kasturiwale, "Quality Assessment of Median Filtering Techniques for Impulse Noise Removal from Digital Images", 2016 3rd International Conference on Advanced Computing and Communication Systems (ICACCS -2016), Jan. 22 & 23, 2016, Coimbatore, INDIA
- [10] Raghuram Kunsoth, Mantosh Biswas, "Modified Decision Based Median Filter for Impulse Noise Removal", 978-1-4673-9338-6/16/\$31.00 c 2016 IEEE.
- [11] Ankit Kumar, Aloke Datta, "Adaptive Edge Discriminated Median Filter To Remove Impulse Noise", ISBN:978-1-5090-1666-2/16/\$31.00 ©2016 IEEE.
- [12] Christian Arcos Gordillo, J R Boisson de Marca and Abraham Alcaim, "median filtering the temporal probability distribution in histogram mapping for robust continuous speech recognition", 978-0-9928-6265-7/16/\$31.00 ©2016 ieee